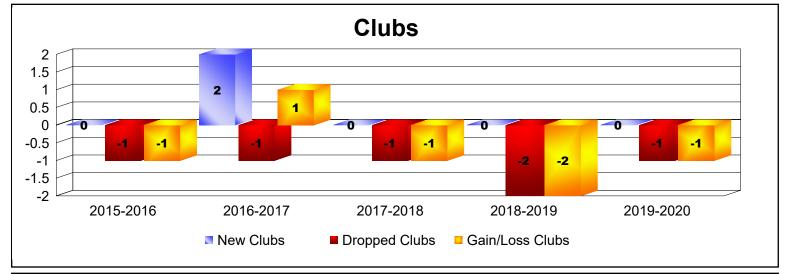
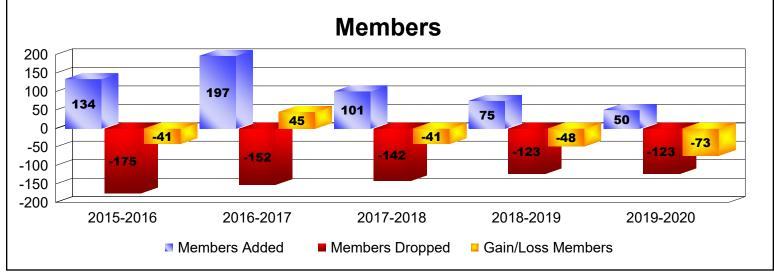
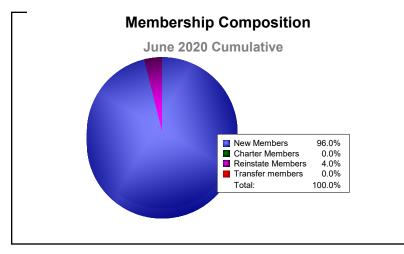
District 33 Y

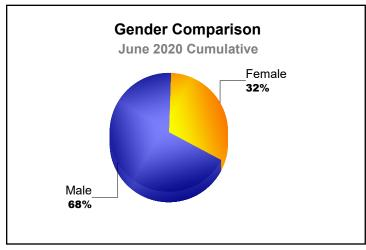
As of June 2020 Cumulative

Year	New Clubs	Dropped Clubs	Gain/ Loss Clubs	New Members	Charter Members	Reinstate Members	Transfer Members	Total Member Added	Total Members Dropped	Gain/ Loss Members
2015-2016	0	-1	-1	126	1	5	2	134	-175	-41
2016-2017	2	-1	1	101	68	23	5	197	-152	45
2017-2018	0	-1	-1	93	2	3	3	101	-142	-41
2018-2019	0	-2	-2	63	2	8	2	75	-123	-48
2019-2020	0	-1	-1	48	0	2	0	50	-123	-73
Average	0	-1	-1	86	15	8	2	111	-143	-32









MBR0065 Page 1 of 1 7/7/2020 3:47:33AM